

Cascade Reliability for Generalized Exponential Distribution

¹,T.sumathi UmaMaheswari, ²,N.Swathi.

^{1,2}, Department of Mathematics, Kakatiya University, Warangal, Andhra Pradesh

Abstract

Cascade reliability model is a special type of Stress- Strength model. The n- Cascade system is a hierarchical standby redundancy system, where the standby component taking the place of failed component with decreased value of stress and independently distributed strength. This paper deals with the generalized exponential distribution with cascade system.

Key Words: Stress – Strength model, Cascade system, generalized exponential distribution.

1. Introduction

The two- parameter generalized exponential (GE) distribution has been proposed by the Debasis Kundu and Rameshwar D.Gupta[1]. It has been extensively studied by Gupta and Kundu [2] and Kundu, Gupta and [3]. Note that the generalized exponential distribution is a sub- model of the exponential Weibull distribution introduced by Mudholkar and Srivastava [4] and later studied by Mudholkar, Srivastava and Freimer [5].An n - cascade system is defined as a special type of standby system with n components by Sriwastav et al .,[6]. Cascade redundancy is defined as a hierarchical standby redundancy where a standby component takes the place of a failed component with a changed stress. This changed stress is k times the preceding stress. k is the attenuation factor. Sriwastav and Pandit[6] derived the expressions for reliability of an n-cascade system when stress and strength follow exponential distribution. They computed reliability values for a 2-cascade system with normal stress and strength distributions. Raghava Char et al [7] studied the reliability of a cascade system with addition of n-strength system when stress and strength follow exponential distributions. Raghava Char et al [9] studied the reliability comparison of n-cascade system with addition of n-strengths system when stress and strength follow exponential distribution exponential distribution.

2. Statistical Model

If the r.v. X denotes the strength and the r.v. Y denotes the stress of the component, then the reliability of the component is given by

$$R = P(X > Y) = \int_{y=0}^{\infty} \left(\int_{x=y}^{\infty} f(x) \, dx \right) g(y) \, dy \tag{1}$$

Let $X_1, X_2, X_3, ..., X_n$ be the strengths of the components $C_1, C_2, C_3, ..., C_n$ as arranged in order of activation respectively. All the X_i 's are independently distributed random variables with probability density functions $f_i(x_i)$; i = 1, 2, ..., n. Also let Y be the stress acted on the components which is also randomly distributed with the density function g(y)

If $\langle X_1 \rangle$, the first component C_1 works and hence the system survives. $Y \geq X_1$ leads to the failure of C_1 ; thus the second component in line viz., C_2 , takes its place and has a strength X_2 . Although the system has suffered the loss of one component, it survives if $Y < X_2$ and so on. In general, if the $(i - 1)^{th}$ component C_{i-1} fails then the i^{th} component C_i , with the strength X_i , gets activated and will be subjected to the stress Y.

The system could survive with a loss of the first (n-1) components if and only if $X_i \leq Y$; $\forall i = 1,2,3,\ldots,n-1$ and $X_n > Y$. The system totally fails if all the components fail when $X_i \leq Y$; $\forall i = 1,2,\ldots,n-1$ and $X_n > Y$. The system to survive with the first (n-1) components failed and the n^{th} component active is

$$R(n) = P\left[\left\{\bigcap_{i=1}^{n-1} (X_i \le Y)\right\} \cap (X_n > Y)\right]$$
(3)

 $R(2), R(3), \dots, R(n)$ are the increments in reliability due to the addition of $2^{nd}, 3^{rd}, \dots, n^{th}$ components respectively.

||Issn 2250-3005(online)||



Then

 $R(n) = P[X_1 \le Y, X_2 \le Y, \dots, X_{n-1} \le Y, X_n > Y]$ (4) we can obviously associate the n^{th} component attenuation factor with Y. Let g(y) and $f_i(x_i)$ be the probability density function of Y and X_i (i = 1, 2, ..., n) respectively. The equation (4) can now be written as $R(n) = \int_0^\infty \left[\int_0^y f_1(x_1) dx_1 \times \int_0^y f_2(x_2) dx_2 \times ... \int_0^y f_{n-1}(x_{n-1}) dx_{n-1} \times \int_0^\infty f_n(x_n) dx_n \right] g(y) dy$ (5)

(or)

$$\int_{0}^{\infty} [F_{1}(y)F_{2}(y)\dots\dotsF_{n-1}(y)\overline{F}_{n}(y)]g(y)dy$$

where $F_i(y) = \int f_i$

$$F_i(x_i)dx_i$$
 and
 $\overline{F}_i(y) = 1 - F_i(y)$

The two- parameter GE distribution has the following density functions

R

$$f(x; \alpha, \lambda) = \alpha \lambda e^{-\lambda x} (1 - e^{-\lambda x})^{\alpha - 1}; \text{ for } x > 0$$

(6)

(7)

And the distribution function

$$F(x;\alpha,\lambda) = (1 - e^{-\lambda x})^{\alpha} \text{ for } x > 0$$
$$g(y;\beta,\lambda) = \beta \lambda e^{-\lambda y} (1 - e^{-\lambda y})^{\beta-1}; \text{ for } y > 0$$

The distribution function is $G(y; \beta, \lambda) = (1 - e^{-\lambda y})^{\beta}$ for y > 0

1 - Cascade system

$$R(1) = P[X > Y]$$

$$= \int_{y=0}^{\infty} \left(\int_{x=y}^{\infty} f(x) dx \right) g(y) dy$$

$$= \int_{y=0}^{\infty} (f_1(x_1) dx_1) g(y) dy$$

$$R(1) = \int_{y=0}^{\infty} \overline{F}_1(y) g(y) dy$$

$$(1) = \int_{y=0}^{\infty} (1 - e^{-\lambda y})^{\beta} \alpha \lambda e^{-\lambda y} (1 - e^{-\lambda y})^{\alpha - 1} dy$$

||Issn 2250-3005(online)||



put
$$1 - e^{-\lambda y} = t$$

$$\lambda e^{-\lambda y} dy = dt and y = 0 \rightarrow t = 0 and y = \infty \rightarrow t = 1$$

$$R(1) = \frac{\alpha}{\alpha + \beta}$$

2- Cascade system

$$R(2) = P[X_1 < Y, X_2 > Y]$$

$$R(2) = \int_{y=0}^{\infty} \left(\int_{x_1=0}^{y} (f_1(x_1)dx_1) \right) \left(\int_{x_2=y}^{\infty} (f_2(x_2)dx_2) \right) g(y)dy$$
$$= \int_{y=0}^{\infty} (1 - e^{-\lambda y})^{\alpha} (1 - (1 - e^{-\lambda y})^{\alpha}) \beta \lambda e^{-\lambda y} (1 - e^{-\lambda y})^{\beta - 1} dy$$
$$R(2) = \frac{\alpha \beta}{(\alpha + \beta)(2\alpha + \beta)}$$

3- Cascade system

$$R(3) = P[X_{1} < Y, X_{2} < Y, X_{3} > Y]$$

$$= \int_{y=0}^{\infty} \left(\int_{x_{1}=0}^{y} (f_{1}(x_{1})dx_{1}) \right) \left(\int_{x_{2}=0}^{y} (f_{2}(x_{2})dx_{2}) \right) \left(\int_{x_{3}=y}^{\infty} (f_{3}(x_{3})dx_{3}) \right) g(y) dy$$

$$= \int_{y=0}^{\infty} (1 - e^{-\lambda y})^{\alpha} (1 - e^{-\lambda y})^{\alpha} (1 - (1 - e^{-\lambda y})^{\alpha}) \beta \lambda e^{-\lambda y} (1 - e^{-\lambda y})^{\beta - 1} dy$$

$$R(3) = \frac{\alpha \beta}{(2\alpha + \beta)(3\alpha + \beta)}$$

In general

$$R(n) = \frac{\alpha\beta}{((n-1)\alpha + \beta)(n\alpha + \beta)}$$

||Issn 2250-3005(online)||

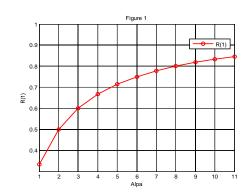


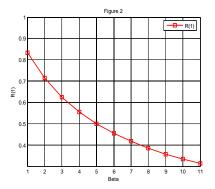
3. Reliability Computations:

α	β	R(1)
1	2	0.333333
2	2	0.5
3	2	0.6
4	2	0.666667
5	2	0.714286
6	2	0.75
7	2	0.777778
8	2	0.8
9	2	0.818182
10	2	0.833333
11	2	0.846154

α	β	R(1)
5	1	0.833333
5	2	0.714286
5	3	0.625
5	4	0.555556
5	5	0.5
5	6	0.454545
5	7	0.416667
5	8	0.384615
5	9	0.357143
5	10	0.333333
5	11	0.3125

Table 2

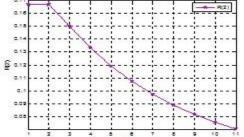


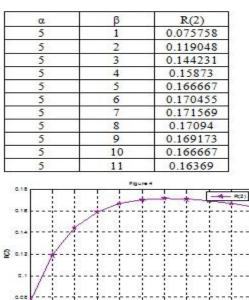






α	β	R(2)
1	2	0.166667
2	2	0.166667
3	2	0.15
4	2	0.133333
5	2	0.119048
6	2	0.107143
7	2	0.097222
8	2	0.088889
9	2	0.081818
10	2	0.075758
11	2	0.070513





e Sela

0.06



Table 5

0

0.0

0.0

20.05

0.0

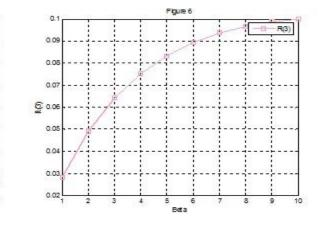
0.03

α	β	R(3)
1	2	0.1
2	2	0.083333
3	2	0.068182
4	2	0.057143
5	2	0.04902
6	2	0.042857
7	2	0.038043
8	2	0.034188
9	2	0.031034
10	2	0.028409
11	2	0.02619

Foure :

Table (б
---------	---

α	β	R(3)
5	1	0.028409
5	2	0.04902
5	3	0.064103
5	4	0.075188
5	5	0.083333
5	6	0.089286
5	7	0.093583
5	8	0.096618
5	9	0.098684
5	10	0.1



4. Conclusion

The reliability of n- cascade system when stress and strength follow generalized exponential distribution. In this paper we find out the formula for n-cascade system. From computations Reliability increases in 1-cascade system whenever strength parameter α increases and reliability decreases whenever stress parameter β increases and vice-versa for 2-cascade, 3-cascade,---n-cascade system.

References

- [1]. Rameshwar D.Gupta & Debasis Kundu (1999): Generalized Exponential Distribution, Austral. & New Zealand J.Statist. 41(2), 173-188.
- [2]. Gupta, R.D. &Kundu D. (2001): Generalizes exponential distribution, different method of estimations, Journal of Statistical Computation and Simulation 69, 315-338.
- [3]. Gupta, R.D. & Kundu, D. (2002): Generalized exponential distribution, statistical inferences, Journal of Statistical theory and Applications 1, 101-118.
- [4]. Govind S. Mudholkar & Srivastava (1996) : Generalization of the weibull distribution with Application to the Analysis of survival data, journal of the Americal Statistical Association, Dec 1996, vol 91, No. 436, 1575-1583.
- [5]. Govind S. Mudholkar, Srivastava and D.K. Freimerm (1995) : The exponential weibull family ; a reanalysis of the bus motor failure data, Technometrics, 37(4), 436- 445
- [6]. S.N.Narahari Pandit and G.L.Sriwastav (1975). Studies in Cascade Reliability-I, IEEE Transactions on Reliability, Vol.R-24, No.1, pp.53-57.
- [7]. A.C.N.Raghava char, B.Kesava Rao and S.N.Narahari Pandit(Sept.1987). The Reliability of a Cascade system with Normal Stress and Strength distribution, ASR, Vol. No.2, pp. 49-54.
- [8]. T.S.Uma Maheswari(1993). Reliability of cascade system with normal stress and exponential strength, Micro Electron Reliability, Pergamon Press, OXFORD, Vol.33, pp: 927-936.